

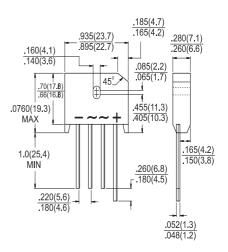
## KBU801 - KBU807

Single Phase 8.0 AMPS. Glass Passivated Bridge Rectifiers

## <u>KBU</u>

## **Features**

- ♦ UL Recognized File # E-96005
- ♦ Glass passivated junction
- ♦ Ideal for printed circuit board
- ♦ Reliable low cost construction
- Plastic material has Underwriters Laboratory Flammability Classification 94V-0
- Surge overload rating to 200 amperes peak
- High temperature soldering guaranteed: 260°C / 10 seconds / .375", (9.5mm) lead lengths.
- ♦ Weight: 0. 3 ounce, 8.0 grams
- ♦ Mounting torque: 5 in. lb. Max.



Dimensions in inches and (millimeters)

## **Maximum Ratings and Electrical Characteristics**

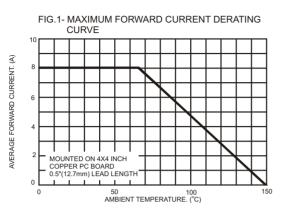
Rating at 25 °C ambient temperature unless otherwise specified. Single phase, half wave, 60 Hz, resistive or inductive load. For capacitive load, derate current by 20%

Type Number	Symbol	KBU 801G	KBU 802G	KBU 803G	KBU 804G	KBU 805G	KBU 806G	KBU 807G	Units
Maximum Recurrent Peak Reverse Voltage	V <sub>RRM</sub>	50	100	200	400	600	800	1000	V
Maximum RMS Voltage	V <sub>RMS</sub>	35	70	140	280	420	560	700	V
Maximum DC Blocking Voltage	V <sub>DC</sub>	50	100	200	400	600	800	1000	V
Maximum Average Forward Rectified Current $@T_A = 65 \degree C$	I <sub>(AV)</sub>	8.0						А	
Peak Forward Surge Current, 8.3 ms Single Half Sine-wave Superimposed on Rated Load (JEDEC method)	I <sub>FSM</sub>	200							A
Maximum Instantaneous Forward Voltage @ 4.0A @ 8.0A	V <sub>F</sub>	1.0 1.1							V
Maximum DC Reverse Current @ $T_A=25$ °C at Rated DC Blocking Voltage @ $T_A=125$ °C	I <sub>R</sub>	5.0 500							uA uA
Typical Thermal Resistance Per Leg (Note 1) (Note 2)	R <sub>θJA</sub> R <sub>θJC</sub>	18.0 3.0							°C/W
Operating Temperature Range	ТJ	-55 to +150						°C	
Storage Temperature Range	T <sub>STG</sub>	-55 to + 150						°C	

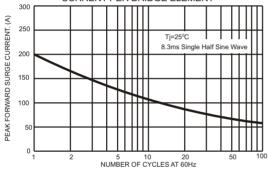
Notes: 1: Units Mounted In Free Air No Heat Sink On PCB 0.5" x 0.5 " (12mm x 12mm) Copper Pads, 0.375" (9.5mm) Lead Length.

2: Units Case Mounted On 4" x 6" x 0.25" AL. Plate Heat Sink.

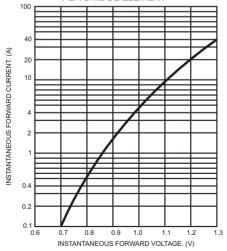


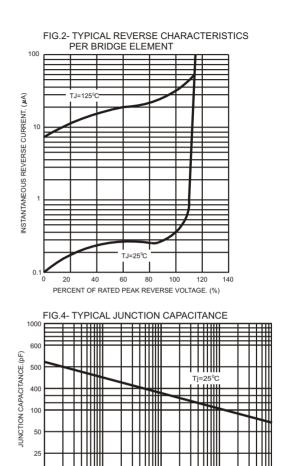












20

REVERSE VOLTAGE. (V)

50

100

2 5 10

0.5

200

500 800

0

0.1